

Flameproof (Exd) IR³ Flame Detector

The flameproof triple Infra-Red (IR³) Flame Detector is designed to protect hazardous areas where open fires may be expected and detects almost all flames, including hydrocarbon fires with 4.3 μ m emissions through to invisible fires such as hydrogen.

The IR³ Flame Detector is sensitive to flickering, low frequency (I - 15Hz) infra-red radiation emitted by flames during combustion even if the lens is contaminated by a layer of oil, dust, water, vapour or ice.

This detector has three IR sensors which respond to different IR wavelengths in order to discriminate between flames and spurious sources of radiation. False alarms from flickering sunlight are avoided by a combination of filters and signal processing techniques.

The IR^3 detector has selectable output options of relay contacts or 4-20mA signal, as standard.

Features

- Excellent immunity to false sources
- Tolerant of fumes, vapours, dust and mist
- Suitable for indoor and outdoor areas
- · Unaffected by convection currents, draughts or wind
- Proven response to multiple fuel types
- Multi-spectrum detection
- Selectable output options
- Selectable response speed
- Selectable sensitivity levels
- Built in auto and manual test
- Low current consumption
- Fast response to fire

Approvals:

ATEX & IECEx certified:

II 2GD Ex d IIC T4 Gb
Ex tb IIIC T135°C Db IP66 A21

[Zones 1, 21, 2 and 22]



Worldwide approvals include EN54:10, with VdS and LPCB certification, as well as SIL 2 rated.



Applications

- Chemical Plants
- Waste Recycling
- Nuclear Power Sites
- Engine Rooms
- Spray Booths
- Pharmaceutical Production
- Military Applications
- Marine Industry
- Printing

- Refineries
- Fuel loading racks
- Storage tanks
- Aircraft hangers
- Petrochemical onshore/offshore
- Biomass storage and handling
- LNG/LPG production
- Coal Handling

Item Number

4108-2006 Flameproof (Exd) IR3 Flame Detector

Accessories

4108-3001 Adjustable Mount Stainless Steel 4108-3002 Weather Shield Stainless Steel 204-0032 Portable Flame Detector Tester







Mechanical Specification

Housing Material	Copper Free Aluminium Alloy	
Housing Colour	Red	
Dimensions	150(H) x 146(W) x 137(D) mm	
Weight	2.5kg	
Cable Gland Entries	3 x 20mm	
Wiring	1.0 to 4.0mm ²	

Electrical Specification

Supply Voltage	14 to 30Vdc		
Quiescent Current	8mA, RL2 energised		
	4mA, current loop, RL2 off		
	3mA, RL2 off		
Alarm Current	28mA, RLI & RL2 energised		
	20mA, current loop, RLI & 2 off		
	9mA, RLI energised		
Power Up Time	2 seconds max.		
Test Signal Voltage	14 to 30Vdc		
Relay Outputs			
- Programmable	Normally Open or Normally Closed		
	Latching or Non-latching		
- Ratings: Current	I.OA Max.		
Voltage	50Vdc Max.		
Power	30W Max.		
	(Note: Resistive Loads Only)		

Environmental

Operating Temperature	-10°C to +55°C
Storage Temperature	-20°C to +65°C
Relative Humidity	95% Non condensing
IP Rating I	IP65

Performance

Range - Class I*	0.1 m ² n-heptane at 25m		
- Class 3	0.1m ² n-heptane at 12m		
	(see EN54:10 for sensitivity settings)		
Field of View	90° min. Cone		
Operating Wavelength			
Band - IR	0.75 to 2.7µm		

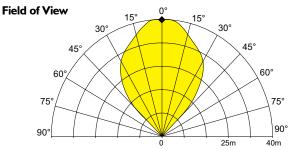
Approvals

CPD	0832-CPD-0599	
LPCB	729a/05	
VdS	G212189	
SIL 2	C127_CT003_(2.0)	
Baseefa ATEX	Baseefa08ATEX0270	
Baseefa IECEx	IECEx BAS 08.0073	

Response Characteristics - High Sensitivity

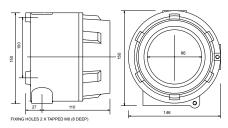
Fuel	Flame Size m (ft)	Certified Distance m (ft)	FFE Factory Tested Distance m (ft)	Average Response time (sec)
n-Heptane* (Yellow flame)	0.3 × 0.3 (1 × 1)	25 (82)	60 (196)	8
Methylated Spirit* (Clear flame)	0.5 × 0.5 (1.6 × 1.6)	25 (82)	60 (196)	12
Hydrogen (non-visible flame)	0.1 × 0.5 (0.3 × 1.6)	12 (39)	30 (98)	16

 $[\]ast$ has been tested and approved at Class I



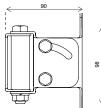
To meet the requirements of EN54:10 clause 5.4, where the ratio of the response points Dmax: Dmin should not exceed 1.41, the horizontal and vertical viewing angles max should not exceed $\pm 30^{\circ}$.

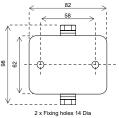
Flame Detector



Mounting Bracket

Dimensions mm





Installation Recommendations

Please refer to our User Manual for mounting and wiring instructions. The installation of Talentum® flame detectors should be undertaken in accordance with recognised national or international standards and codes of practice.